

CA3096 and CA3083 Transistor Array SPICE Models

July 1997

MM9710

Introduction

This application note describes the SPICE transistor models for the bipolar devices that comprise the CA3096, and the CA3083 High Frequency NPN/PNP Transistor Arrays.

Model Description

While this model was developed for the PSPICE simulator from MicroSim Corporation, it may be adaptable to other simulators. The performance curves included in this document were generated using PSPICE.

SPICE simulations should not be considered a substitute for breadboarding a circuit; rather, they should be used to select preliminary component values and to verify the validity of a design approach. This model emulates typical rather than worst case devices, at an ambient temperature of 25^oC.

Model Performance

Several model performance curves have been included to show how accurately the models match the actual device characteristics. The squares shown in the graphs represent data points taken from the data sheet. These data points show that the model correlates closely to the data sheet specifications.

Parameters Not Modeled

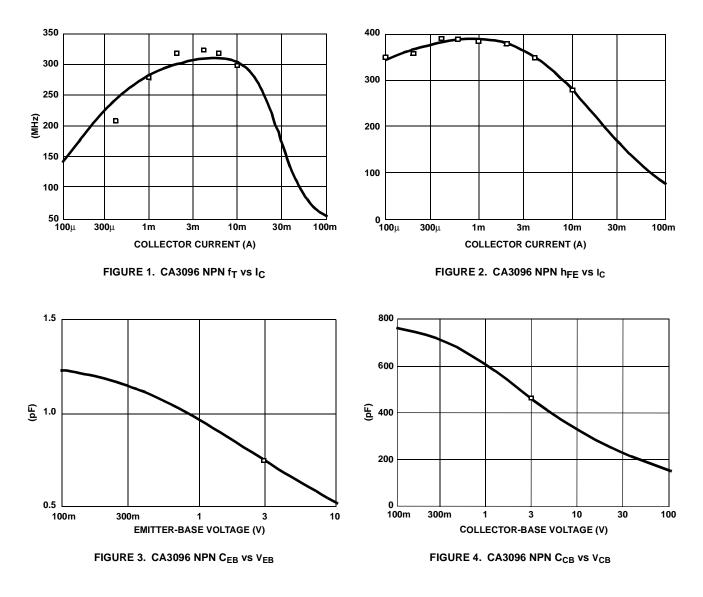
Some effects haven't been included in this model. The major exclusions are listed below:

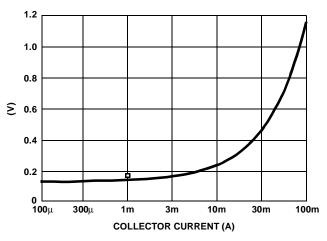
- Temperature Effects
- Breakdown Effects
- f_T vs V_{CE} Variations
- Reverse Operation Characteristics

PSPICE Listing

*				
*COPYRIGHT © 1997 INTERSIL CORPORATION *ALL RIGHTS RESERVED *				
*CA3096 NPN PSPICE MODEL *REV: 3-13-97				
** BJT MODEL				
.model CA3096 NPN				
+	(IS = 10.0E - 15	XTI = 3.000E + 00	EG = 1.110E + 00	VAF = 1.00E + 02
+	VAR = 1.000E + 02	BF = 466.5E + 00	ISE = 74.286E - 15	NE = 1.660E + 00
+	IKF = 14.000E - 03	XTB = 0.000E + 00	BR = .1000E + 00	ISC = 10.005E - 15
+	NC = 2.000E + 00	IKR = 10.00E - 03	RC = 10.000E + 00	CJC = 786.51E - 15
+	MJC = 0.333E - 00	VJC = 0.7500E - 00	FC = 5.000E - 01	CJE = 1.28E - 12
+	MJE = .336E- 00	VJE = 0.750E - 00	TR = 10.000E - 09	TF = 490.01E - 12
+	ITF = .270E - 00	XTF = 5.38E + 00	VTF = 28.39E + 00	PTF = 0.000E + 00
+	RE = 0.0E + 00	RB = 0.00E + 00	NK = .468	
*				
*COPYRIGHT © 1997 INTERSIL CORPORATION *ALL RIGHTS RESERVED *				
*CA3096 PNP Spice MODEL *REV: 3-13-97				
** BJT MODEL *				
.model CA3096 PNP				
+	(IS = 10.0E - 15	XTI = 3.000E + 00	EG = 1.110E + 00	VAF = 1.00E + 02
+	VAR = 1.000E + 02	BF = 94.5E + 00	ISE = 976.47E - 15	NE = 1.990E + 00
+	IKF = 1.1100E - 03	XTB = 0.000E + 00	BR = .1000E + 00	ISC = 10.005E - 15
+	NC = 2.000E + 00	IKR = 10.00E - 03	RC = 10.000E + 00	CJC = 3.84E - 12
+	MJC = 0.333E - 00	VJC = 0.7500E - 00	FC = 5.000E - 01	CJE = 1.45E - 12
+	MJE = .336E- 00	VJE = 0.750E - 00	TR = 10.000E - 09	TF = 24.3E - 9
+	ITF = 1.25E - 00	XTF = 10.05E + 00	VTF = 9.79E + 00	PTF = 0.000E + 00
+	RE = 0.0E + 00	RB = 0.00E + 00	NK = .53	
*				
*COPYRIGHT © 1997 INTERSIL CORPORATION *ALL RIGHTS RESERVED				
* *CA3083 NPN PSPICE MODEL *REV: 3-13-97				
** BJT MODEL				
.model CA3083 NPN				
+	(IS = 10.0E - 15	XTI = 3.000E + 00	EG = 1.110E + 00	VAF = 1.00E + 02
+	VAR = 1.000E + 02	BF = 112.8E + 00	ISE = 99.086E - 15	NE = 1.410E + 00
+	IKF = 120.900E - 03	XTB = 0.000E + 00	BR = 16.0E + 00	ISC = 116.12E - 15
+	NC = 1.700E + 00	IKR = 29.800E - 03	RC = 10.000E + 00	CJC = 991.71E - 15
+	MJC = 0.333E - 00	VJC = 0.7500E - 00	FC = 5.000E - 01	CJE = 1.02E - 12
+	MJE = .333E- 00	VJE = 0.750E - 00	TR = 10.000E - 09	TF = 275.61E - 12
+	ITF = .3750E - 00	XTF = 91.950E + 00	VTF = 8.90E + 00	PTF = 0.000E + 00
+	RE = 0.0E + 00	RB = 0.00E + 00		= 0.0002 + 00
•		12 - 0.002 + 00		

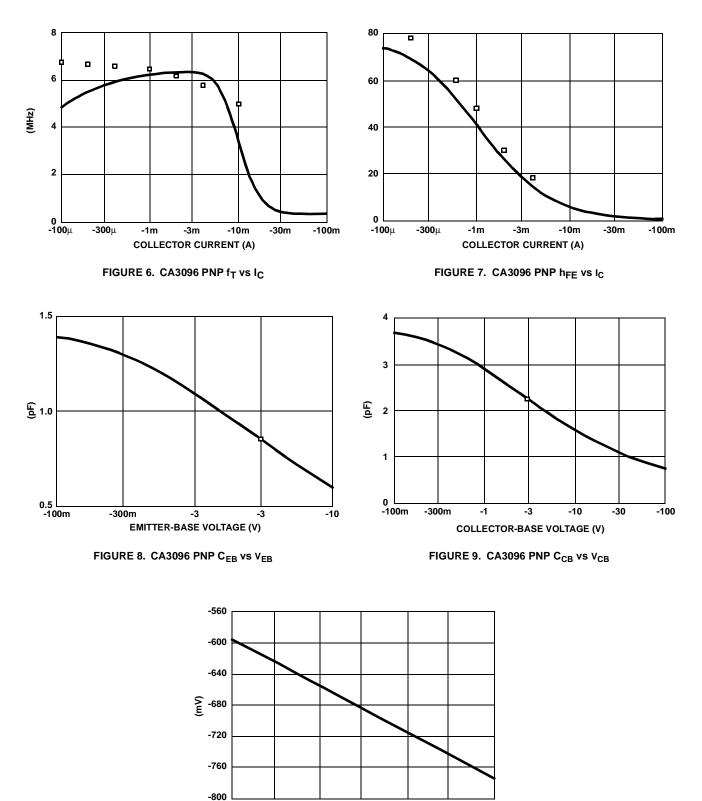
CA3096 NPN Model Performance







CA3096 PNP Model Performance



-100μ

-300μ

-1m

-3m

JUNCTION CURRENT (A)

FIGURE 10. CA3096 PNP VBE vs IB

-10m

-30m

-100m

CA3083 Model Performance

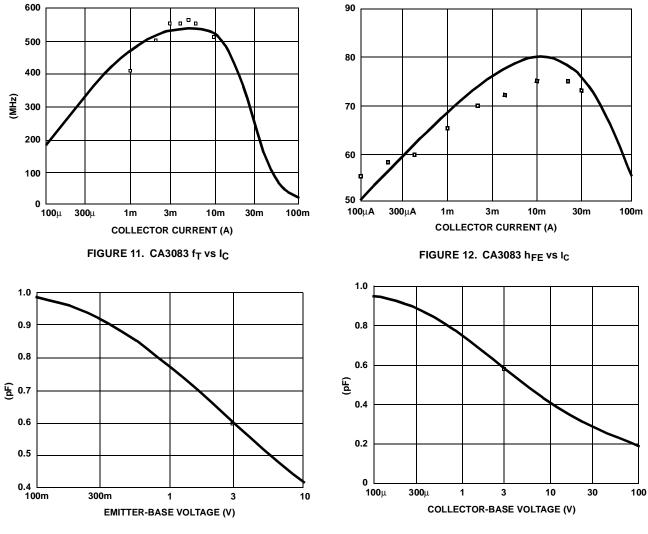
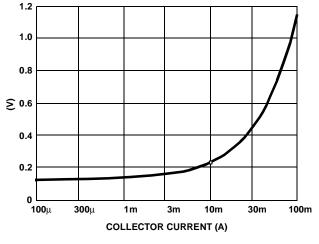
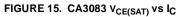


FIGURE 13. CA3083 C_{EB} vs V_{EB}

FIGURE 14. CA3083 C_{CB} vs V_{CB}





All Intersil products are manufactured, assembled and tested utilizing ISO9000 quality systems. Intersil Corporation's quality certifications can be viewed at www.intersil.com/design/quality

Intersil products are sold by description only. Intersil Corporation reserves the right to make changes in circuit design and/or specifications at any time without notice. Accordingly, the reader is cautioned to verify that data sheets are current before placing orders. Information furnished by Intersil is believed to be accurate and reliable. However, no responsibility is assumed by Intersil or its subsidiaries for its use; nor for any infringements of patents or other rights of third parties which may result from its use. No license is granted by implication or otherwise under any patent or patent rights of Intersil or its subsidiaries.

For information regarding Intersil Corporation and its products, see www.intersil.com

Sales Office Headquarters

NORTH AMERICA

Intersil Corporation 7585 Irvine Center Drive Suite 100 Irvine, CA 92618 TEL: (949) 341-7000 FAX: (949) 341-7123 Intersil Corporation 2401 Palm Bay Rd. Palm Bay, FL 32905 TEL: (321) 724-7000 FAX: (321) 724-7946 EUROPE Intersil Europe Sarl Ave. C - F Ramuz 43 CH-1009 Pully Switzerland TEL: +41 21 7293637 FAX: +41 21 7293684 ASIA Intersil Corporation Unit 1804 18/F Guangdong Water Building 83 Austin Road TST, Kowloon Hong Kong TEL: +852 2723 6339 FAX: +852 2730 1433

6